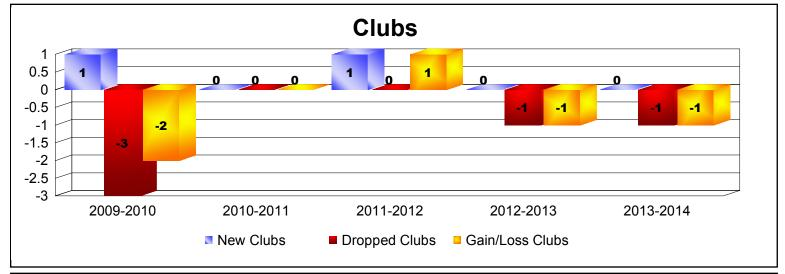
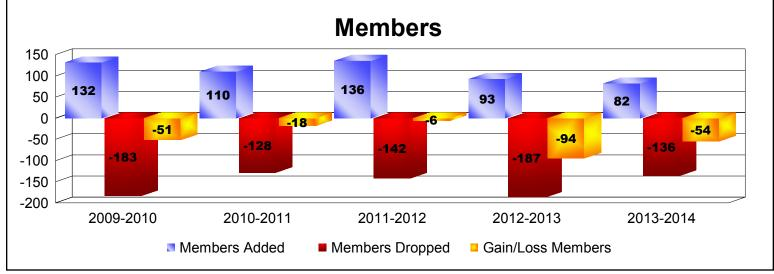
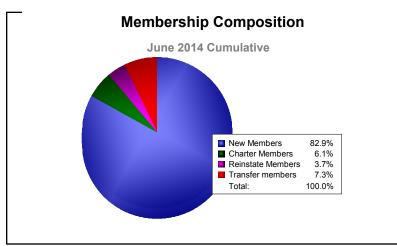
District 13 K

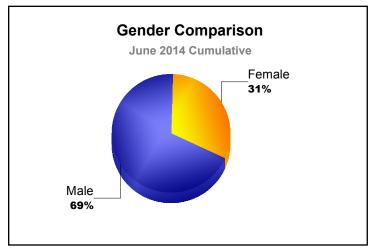
As of June 2014 Cumulative

Year	New Clubs	Dropped Clubs	Gain/ Loss Clubs	New Members	Charter Members	Reinstate Members	Transfer Members	Total Member Added	Total Members Dropped	Gain/ Loss Members
2009-2010	1	-3	-2	93	31	3	5	132	-183	-51
2010-2011	0	0	0	103	0	2	5	110	-128	-18
2011-2012	1	0	1	104	24	2	6	136	-142	-6
2012-2013	0	-1	-1	88	2	1	2	93	-187	-94
2013-2014	0	-1	-1	68	5	3	6	82	-136	-54
Average	0	-1	-1	91	12	2	5	111	-155	-45









MBR0065 Page 1 of 1 9/2/2014 12:28:32PM